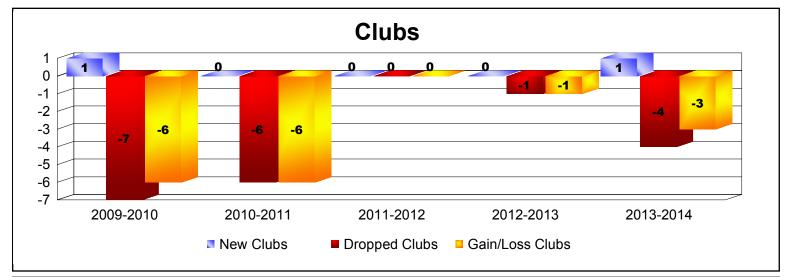
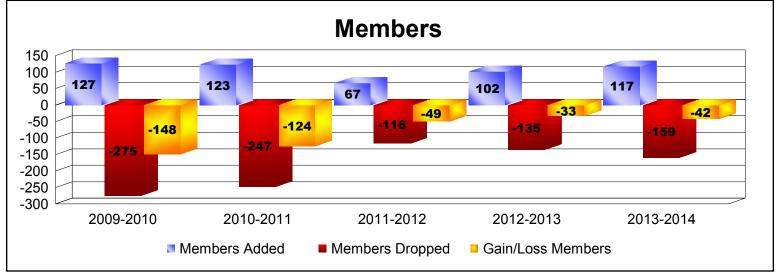
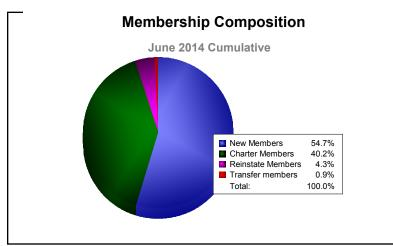
District 14 A

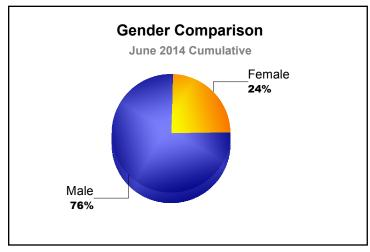
As of June 2014 Cumulative

Year	New Clubs	Dropped Clubs	Gain/ Loss Clubs	New Members	Charter Members	Reinstate Members	Transfer Members	Total Member Added	Total Members Dropped	Gain/ Loss Members
2009-2010	1	-7	-6	90	24	5	8	127	-275	-148
2010-2011	0	-6	-6	79	13	23	8	123	-247	-124
2011-2012	0	0	0	58	0	5	4	67	-116	-49
2012-2013	0	-1	-1	97	0	2	3	102	-135	-33
2013-2014	1	-4	-3	64	47	5	1	117	-159	-42
Average	0	-4	-3	78	17	8	5	107	-186	-79









MBR0065 Page 1 of 1 9/2/2014 12:28:33PM